

# **DICOM Conformance Statement**

# Product: DryView 6950 Laser Imaging System

August 14, 2020 Document # 9J5911

This publication is protected by Federal Copyright law, with all rights reserved.

Note: Publication of a DICOM Conformance Statement does not indicate product availability in all countries.

## **Table of Contents**

| IN | TROD                     | JCTION  | 4           |
|----|--------------------------|---|-------------|
|    | 0.2 S<br>0.3 II<br>0.4 A | EXECUTIVE OVERVIEW<br>COPE AND FIELD OF APPLICATION<br>MPORTANT CONSIDERATIONS FOR THE READER<br>ACCESSING THIS CONFORMANCE STATEMENT ON THE WORLD WIDE WEB<br>DEFINITIONS, ACRONYMS, ABBREVIATIONS | 4<br>4<br>5 |
| 1  | IMP                      | LEMENTATION MODEL   | 7           |
|    | 1.1 F                    | UNCTIONAL DEFINITIONS   | 7           |
|    |                          | Sequencing of Real-World Activities   |             |
| 2  |                          | PLICATION ENTITY SPECIFICATIONS   |             |
|    | 21 4                     | SSOCIATION ESTABLISHMENT POLICIES   | 8           |
|    | 2.1 7                    |   |             |
|    | 2.1.                     |   |             |
|    | 2.1.                     |   |             |
|    | 2.1.                     |   | 8           |
|    | 2.2 A                    | SSOCIATION ACCEPTANCE POLICY  |             |
|    | 2.2.                     | 1 Associated Real-World Activity  | 9           |
|    | 2.2.                     |   |             |
|    | 2.2.                     |   |             |
|    |                          | ASIC PRINT MANAGEMENT META SOP CLASS  |             |
|    | 2.3.                     |   |             |
|    | 2.3.                     |   |             |
|    | 2.3.                     |   |             |
|    | 2.3.<br>2.3.             | $\mathbf{v}$  |             |
|    |                          | asic Annotation Box SOP Class   |             |
|    | 2.4 L                    |   |             |
|    | 2.4.                     |   |             |
|    |                          | PRESENTATION LUT SOP CLASS  |             |
|    | 2.5.                     |   |             |
|    | 2.5.                     |   |             |
|    | 2.5.                     | 3 DIMSE Service N-DELETE  | 28          |
|    | 2.5.                     | 4 Presentation LUT N-Delete Status Code   | 28          |
| 3  | CO                       | MMUNICATION PROFILES  | 28          |
|    | 21 0                     | UPPORTED COMMUNICATIONS STACKS  | റം          |
|    |                          | PPORTED COMMUNICATIONS STACKS   |             |
| 4  |                          | ENSIONS/SPECIALIZATIONS/PRIVATIZATIONS  |             |
| -  |                          |   |             |
| 5  | _                        |   | -           |
| 6  | SU                       | PPORT OF EXTENDED CHARACTER SETS  | 29          |
| 7  | ER                       | ROR HANDLING  | 30          |
| A  | NNEX /                   | A – CONFIGURATION INFORMATION   | 31          |
| A  |                          | 3 – CUSTOM FORMATS  | 34          |
| A  |                          | C – UNSUPPORTED FILM TYPES  | 35          |
| A  |                          | D – PRINTER SPECIFICATIONS  | 37          |
|    | D.1                      | FILM SIZE   | 37          |
|    | D.2                      | PRINTER CAPABILITIES  | 39          |
|    | D.3                      | MAMMOGRAPHY JUSTIFICATION   | 39          |

## **Revision History**

| Date            | Revision | Comments   |
|-----------------|----------|--|
| April 14, 2020  | А        | Initial Version in PLI.  |
| August 14, 2020 | В        | Update identifying information in section 2.1.4 for Windows and Linux based systems. |
|                 |          | Update image display format in section 2.3.2.1 for Windows and Linux based systems.  |

## Introduction

## 0.1 Executive Overview

This document covers the DryView 6950 Imager (referred to as "Imager" henceforth).

The following DICOM SOP Classes are supported:

| SOP Class Name                                     | SOP Class UID          | Service Class Role |
|--|------------------------|--------------------|
| Verification SOP Class                             | 1.2.840.10008.1.1      | SCP                |
| Basic Grayscale Print Management Meta<br>SOP Class | 1.2.840.10008.5.1.1.9  | SCP                |
| Basic Color Print Management Meta SOP<br>Class     | 1.2.840.10008.5.1.1.18 | SCP                |
| Basic Annotation Box SOP Class                     | 1.2.840.10008.5.1.1.15 | SCP                |
| Presentation LUT SOP Class                         | 1.2.840.10008.5.1.1.23 | SCP                |

## 0.2 Scope and Field of Application

This document describes the DICOM functionality of the Imager. The Imager captures exam images from DICOM sources and prints the images. The Imager acts as a DICOM Service Class Provider (SCP). The Imager performs transactions over a TCP/IP network via the DICOM messages exchange protocol.

## 0.3 Important Considerations for the Reader

This DICOM Conformance Statement is written in such a way that assumes the reader has a basic understanding of DICOM. This DICOM Conformance Statement by itself is not sufficient to guarantee successful connectivity between the Imager and equipment from other vendors. The following considerations should be made:

- The integration of equipment from different vendors goes beyond the scope of the DICOM 3.0 standard and this Imager DICOM Conformance Statements. It is the responsibility of the user (or user's agent) to assess the application requirements and to design a solution that integrates this imager with equipment from other vendors.
- When the comparison of this DICOM Conformance Statement with a DICOM Conformance Statement from another vendor indicates that connectivity should be possible, it is the responsibility of the user (or user's agent) to verify this by carrying out validation tests and to check whether all required functionality is met.
- The user (or user's agent) should ensure that any equipment connected via DICOM to this imager also follows the future evolution of the DICOM 3.0 standard. Failure to do so may result in (partial) loss of connectivity.

- For all DICOM attributes of type M (shown in the column of SCP Usage), the SCU must send a valid value within the published range. We guarantee to support all published values. A missing attribute would result in returning an error of Missing Attribute, an invalid value would result in returning an error of Range value would result in returning an error of Out of Range. It is up to the SCU to retry with a new value or to abort the association.
- For all DICOM attributes of type U (shown in the column of SCP Usage), the Default Value or the Configured Value (if it exists) is used for all cases of Missing Attribute, Invalid Value or Out of Range. No error would be generated from this type. We will send back the corrected value (i.e. the value being used) to the SCU. It is up to the SCU to accept, to decline (abort) or to resend a new value at this point.
- Attributes received at the Image Box level will override the same attribute received at the Film Box level for a particular image with the exception of the Tonescaling method specified in configuration information. Only one Tonescaling method is supported in one film box (Curve Shape or Perception LUT), the image box Perception LUT cannot override the film Box Curve Shape.

## 0.4 Accessing this Conformance Statement on the World Wide Web

As the Imager product changes, changes to this DICOM Conformance Statement are inevitable. To obtain the most recent revision of this DICOM Conformance Statement, access the following URL:

http:// www.carestream.com

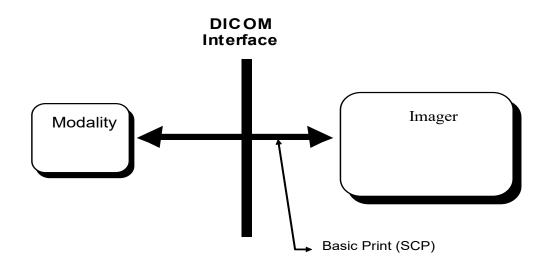
## 0.5 Definitions, Acronyms, Abbreviations

The following symbols and abbreviations are used in this document.

| AE       | Application Entity   |
|----------|--|
| ASCII    | American Standard Code for Information Interchange                       |
| DICOM    | Digital Imaging and Communications in Medicine                           |
| DIMSE    | DICOM Message Service Element  |
| IOD      | Information Object Definition.   |
| ISO      | International Standards Organization                                     |
| LUT      | Look-up Table  |
| М        | Indicate Mandatory when used in the SCP Usage columns.                   |
| МС       | Indicate Mandatory with Conditions when used in the SCP Usage columns.   |
| PDU      | Protocol Data Unit   |
| PLUT     | Presentation Look-Up Table   |
| SCP      | Service Class Provider   |
| SCU      | Service Class User   |
| SOP      | Service-Object Pair  |
| TCP/IP   | Transmission Control Protocol/Internet Protocol                          |
| TFT/ULUT | Transfer Function Table  |
| U        | Indicate User choice (Not Mandatory) when used in the SCP Usage columns. |
| UID      | Unique Identifier  |

## **1** Implementation Model

This implementation model uses the DICOM Basic Print Management Meta SOP Class to receive studies for the Imager. Associations from multiple SCUs are supported.



## **1.1 Functional Definitions**

The Imager acquires images from the connected device(s), temporarily stores them on disk, and then formats and prints them to film.

## 1.2 Sequencing of Real-World Activities

The Imager prints images to film upon request from the SCU (i.e. N-ACTION-RQ). It operates as required to meet the definition of the Print Management Service Class.

## **2** Application Entity Specifications

The Imager provides Standard Conformance to the following SOP Classes as an SCP.

| SOP Class Name                                     | SOP Class UID          |
|--|------------------------|
| Verification SOP Class                             | 1.2.840.10008.1.1      |
| Basic Grayscale Print Management Meta<br>SOP Class | 1.2.840.10008.5.1.1.9  |
| Basic Color Print Management Meta SOP<br>Class     | 1.2.840.10008.5.1.1.18 |
| Basic Annotation Box SOP Class                     | 1.2.840.10008.5.1.1.15 |
| Presentation LUT SOP Class                         | 1.2.840.10008.5.1.1.23 |

## 2.1 Association Establishment Policies

### 2.1.1 General

### 2.1.1.1 Delivery - Basic Grayscale/Color Print Management SCP

The Imager's maximum PDU size is 128 Kbytes.

The Imager is a Grayscale imager. Therefore, the Basic Color Print Management SCP will be rejected by default but may be enabled and supported via the Imager's User Interface. When enabled, the Imager will convert the color image(s) to grayscale.

### 2.1.2 Number of Associations

Imager will accept by default a maximum of 12 simultaneous associations, but this is configurable and can be modified (1 to a maximum of 12 associations). If an attempt is made to open more than the number of configured simultaneous associations, the Imager will reject the additional associations (A-ASSOCIATE-RJ). Note: The A-ASSOCIATE-RJ will be transient and not permanent...See 2.2.1.4 Association Rejection.

### 2.1.3 Asynchronous Nature

The Imager allows up to 1 invoked and 1 performed operation on an Association (it is synchronous, e.g. the SCU/SCP can send only 1 Request and must wait for the corresponding Response before sending the next Request).

### 2.1.4 Implementation Identifying Information

The identifying information is based on the DV6950 being a Windows or Linux based system.

## 2.1.4.1 Windows Based Systems

The Imager provides the Implementation Class UID of "1.2.840.113564.3.3.3"

The implementation version name attribute is of the form of "zzz.....zzzvxxxx" where xxxxx is the Version Number, and zzz....zzz is the product name of the imager and is configured during installation

with the configurable key. (i.e. 6950v1.0 stands for 6950 software with 1.0 as the version). The maximum length of the implementation version name is limited to 16 characters.

## 2.1.4.2 Linux Based Systems

The Imager provides the Implementation Class UID of "1.2.840.113564.3.5.1"

The implementation version name attribute is of the form of "**zzz**.....**zzzv***xxxx*" where *xxxxx* is the Version Number, and zzz....zzz is the product name of the imager and is configured during installation with the configurable key. (i.e. 6950v5.0 stands for 6950 software with 5.0 as the version). The maximum length of the implementation version name is limited to 16 characters.

The Called AE Title used by the Imager is configured during installation with the configurable key.

## 2.2 Association Acceptance Policy

### 2.2.1 Associated Real-World Activity

### 2.2.1.1 Delivery - Basic Grayscale/Color Print Management SCP

The Imager accepts Associations for the purpose of acquiring images and printing them on a local printer.

When an association has been established:

The SCU can request the Imager to create or set Film Sessions, Film Boxes, set Image boxes, Annotation boxes, Presentation LUT and request Printer Status

The SCU can request to change the attributes that are allowed for these boxes.

The port number is configurable and the default setting is 5040.

### 2.2.1.2 Application Entity Titles (AE\_TITLE)

The Called AE Title may be used to select behavior, which is unique to the Imager:

• Suffix "/C" option of the AE Title

Curve shape tone scaling values are usually interpreted in standard 0-999 range. However, the Imager's Print Server can be configured to accept the curve shape in the 0-690 range. If the Called AE Title contains a suffix "/C", the 0-690 range shall be used.

Note:

- NER\_ option of the AE Title will not provide status changes in the Imager as they occur. It is necessary to turn on the N-Event-Report from the Imager's User Interface.
- Suffix "/1..n" option of the AE Title will all send to the default and only output bin.

### 2.2.1.3 Association Negotiation

If the association is accepted, the list of requested Presentation Context items is returned with each item marked as accepted or rejected with the Result/Reason field containing the values specified in PS 3.8 Table 9-18 of the DICOM Standard, Release 03 Oct 2003.

#### 2.2.1.4 Association Rejection

If the association is rejected, the Result, Source, and Reason/Diagnostic fields in the response message contain the values show below:

| Condition   | Result                    | Source  | Reason/Diagnostic                     |  |
|---|---------------------------|---|---------------------------------------|--|
| Limit on simultaneous associations exceeded               | 2 – Rejected<br>Transient | 3 - DICOM UL Service<br>Provider (Presentation) | 3 – local limit<br>exceeded           |  |
| The IP Connection could not be established.               | 2 – Rejected<br>Transient | 3 – DICOM UL Service<br>Provider (Presentation) | 1 – temporary congestion              |  |
| The destination printer is recognized, but not installed. | 1 - Rejected<br>Permanent | 1 - DICOM UL Service User                       | 1 – no reason given                   |  |
| No Implementation UID                                     | 1 - Rejected<br>Permanent | 2 – DICOM UL Service<br>Provider (ACSE)         | 1 – no reason given                   |  |
| No Application Context<br>Name                            | 1 – Rejected<br>Permanent | 2 – DICOM UL Service<br>Provider (ACSE)         | 1 – no reason given                   |  |
| DICOM protocol version is not supported                   | 1 – Rejected<br>Permanent | 2 – DICOM UL Service<br>Provider (ACSE)         | 2 – protocol version<br>not supported |  |
| No Presentation Context items given.                      | 1 – Rejected<br>Permanent | 2 – DICOM UL Service<br>provider (ACSE)         | 1 – no reason given                   |  |
| No presentation context items accepted                    | 1 – Rejected<br>Permanent | 1 - DICOM UL Service User                       | 1 – no reason given                   |  |

#### 2.2.2 Presentation Context Table

| The Imager accepts | the Presentation | Contexts shown below. |
|--------------------|------------------|-----------------------|
| The mager decepto  |                  |                       |

| Presentation Context Table |                        |                                    |                     |      |       |
|----------------------------|------------------------|------------------------------------|---------------------|------|-------|
| A                          | bstract Syntax         | Transfer Syntax                    |                     | Role | Ext.  |
| Name                       | UID                    | Name List                          | UID                 |      | Negot |
| Verification               | 1.2.840.10008.1.1      | DICOM Implicit<br>VR Little Endian | 1.2.840.10008.1.2   | SCP  | None  |
|                            |                        | DICOM Explicit<br>VR Little Endian | 1.2.840.10008.1.2.1 |      |       |
| Basic<br>Grayscale         | 1.2.840.10008.5.1.1.9  | DICOM Implicit<br>VR Little Endian | 1.2.840.10008.1.2   | SCP  | None  |
| Print<br>Management        |                        | DICOM Explicit<br>VR Little Endian | 1.2.840.10008.1.2.1 |      |       |
| Basic Color<br>Print       | 1.2.840.10008.5.1.1.18 | DICOM Implicit<br>VR Little Endian | 1.2.840.10008.1.2   | SCP  | None  |
| Management                 |                        | DICOM Explicit<br>VR Little Endian | 1.2.840.10008.1.2.1 |      |       |
| Basic<br>Annotation        | 1.2.840.10008.5.1.1.15 | DICOM Implicit<br>VR Little Endian | 1.2.840.10008.1.2   | SCP  | None  |
| Box                        |                        | DICOM Explicit<br>VR Little Endian | 1.2.840.10008.1.2.1 |      |       |
| Presentation<br>LUT        | 1.2.840.10008.5.1.1.23 | DICOM Implicit<br>VR Little Endian | 1.2.840.10008.1.2   | SCP  | None  |
|                            |                        | DICOM Explicit<br>VR Little Endian | 1.2.840.10008.1.2.1 |      |       |
|                            |                        |                                    |                     |      |       |

Presentation Context Table

#### 2.2.3 SOP Specific Conformance

#### 2.2.3.1 Verification

The Imager provides standard conformance to the DICOM Verification Service Class. Upon receipt from an SCU of a verification of communication request, the Imager will issue confirmation.

#### 2.2.3.2 Delivery- Basic Print Management SCP

The Imager provides standard SCP conformance to the DICOM Basic Print Management SOP Class. Association attempts will be rejected if more than the maximum number of simultaneous delivery SCP associations is attempted.

## 2.3 Basic Print Management Meta SOP Class

The Meta SOP Class is defined by the following set of supported SOP Classes:

| SOP Class                           | <b>UID Value</b>        |
|-------------------------------------|-------------------------|
| Basic Film Session SOP Class        | 1.2.840.10008.5.1.1.1   |
| Basic Film Box SOP Class            | 1.2.840.10008.5.1.1.2   |
| Basic Grayscale Image Box SOP Class | 1.2.840.10008.5.1.1.4   |
| Basic Color Image Box SOP Class     | 1.2.840.10008.5.1.1.4.1 |
| Printer SOP Class                   | 1.2.840.10008.5.1.1.16  |

SCUs should not mix color and grayscale images in the film session. They should create separate color and grayscale film sessions in succession.

Note: In the sections below, in addition to the Service user interface, the customer user interface also provides the ability to configure some of the attributes and default values.

#### 2.3.1 Basic Film Session SOP Class

#### 2.3.1.1 DIMSE Service N-CREATE

| Attribute        | SCP<br>Usage | Tag         | Possible Values                              | Default Values  |
|------------------|--------------|-------------|--|---|
| Number of Copies | U            | (2000,0010) | 1-99   | 1   |
| Print Priority   | U            | (2000,0020) | HIGH, MED, LOW                               | MED,  |
|                  |              |             |  | Configurable from the Imager's User Interface.  |
| Medium Type      | U            | (2000,0030) | BLUE FILM,<br>CLEAR FILM,<br>MAMMO BLUE FILM | BLUE FILM<br>Configurable from the Imager's User<br>Interface. However, if the Medium Type<br>string requested is not a valid DICOM<br>string then BLUE FILM is used.<br>The Imager prints on the requested<br>Medium only if an appropriate Secure<br>Key is on the printer. |

| Attribute          | SCP<br>Usage | Tag         | Possible Values  | Default Values |
|--------------------|--------------|-------------|--|----------------|
| Film Destination   | U            | (2000,0040) | MAGAZINE,<br>PROCESSOR,  | BIN_1          |
|                    |              |             | BIN_n  |                |
|                    |              |             | This value must be<br>configured at the printer.<br>MAGAZINE and<br>PROCESSOR are<br>converted to BIN_1.   |                |
|                    |              |             | The imager either has<br>only one output bin or<br>five output bins. BIN_2<br>– BIN_5 are valid only<br>if the optional sorter is<br>installed on the imager.<br>If the sorter is not<br>installed, the film is<br>always printed on<br>BIN_1. |                |
| Film Session Label | U            | (2000,0050) | Up to 64 characters may be provided  | Null String    |
| Memory Allocation  | U            | (2000,0060) | Not used   | Not used       |

#### 2.3.1.2 Film Session N-Create Status Code

| Code  | Status  | Action/Meaning   |
|-------|---------|--|
| 0000H | Success | Film session created. Some attributes may have different values than those that were requested. The changed attributes will be returned with the values that were used. (DICOM PS 3.7 Annex C.1.1) |
| 0110H | Failure | The Error Comment field will contain the detailed description of the error. (DICOM PS 3.7 Annex C.5.21)  |
| 0210H | Failure | A film session already exists. Another is not created. (DICOM PS 3.7 Annex C.5.9)  |

### 2.3.1.3 DIMSE Service N-Action

The Imager uses N-ACTION to accept print commands from the SCU. Once a print command is received, the Imager prints all films in the session. The Imager conforms to the N-ACTION specification in PS 3.4 Annex H.4.1.2.4 of the DICOM standard, and the Imager collates all film boxes when printed.

#### 2.3.1.4 Film Session N-Action Status Code

| Code  | Status  | Action/Meaning  |
|-------|---------|---|
| 0000H | Success | All images in the session are printed as specified. (DICOM PS 3.7 Annex C.1.1)                          |
| 0110H | Failure | The Error Comment field will contain the detailed description of the error. (DICOM PS 3.7 Annex C.5.21) |
| 0112H | Failure | The SOP Instance UID of the requested film session is returned. (DICOM PS 3.7 Annex C.5.19)             |
| B602H | Warning | Nothing is printed. (DICOM PS 3.4 Annex H.4.1.2.4.2)  |
| С600Н | Failure | Nothing is printed. (DICOM PS 3.4 Annex H.4.1.2.4.2)  |

#### 2.3.1.5 DIMSE Service N-SET

The Imager uses N-SET to update the Film Session values as supplied by the SCU.

#### 2.3.1.6 Film Session N-Set Status Code

| Code  | Status  | Action/Meaning   |
|-------|---------|--|
| 0000H | Success | Film session data is set. Some attributes may have different values than those that were requested. The changed attributes will be returned with the values that were used. (DICOM PS 3.7 Annex C.1.1) |
| 0110H | Failure | The Error Comment field will contain the detailed description of the error. (DICOM PS 3.7 Annex C.5.21)  |
| 0112H | Failure | The SOP Instance UID of the requested film session is returned. (DICOM PS 3.7 Annex C.5.19)  |

#### 2.3.1.7 Film Session N-Delete Status Code

| Code  | Status  | Action/Meaning  |
|-------|---------|---|
| 0000H | Success | The Film session is deleted. (DICOM PS 3.7 Annex C.1.1)                                       |
| 0112H | Failure | The SOP Instance UID of the specified film session was not found. (DICOM PS 3.7 Annex C.5.19) |

#### 2.3.2 Basic Film Box SOP Class

#### 2.3.2.1 DIMSE Service N-CREATE

| Attribute                                      | SCP<br>Usage | Tag         | Possible Values  | Default Values                                  |
|--|--------------|-------------|--|---|
| Image Display<br>Format                        | M            | (2010,0010) | STANDARD\C,R<br>For both PORTRAIT and<br>LANDSCAPE Film Orientation  | None. SCU must provide.                         |
|  |              |             | Windows Based System:  |   |
|  |              |             | (Any combination of C,R values with<br>ranges C=1-9 and R=1-9 (i.e. support<br>1-up, 2-up, 3-up,, thru 81-up<br>standard formats)    |   |
|  |              |             | Linux Based System:  |   |
|  |              |             | Any combination of C,R values with<br>ranges C=1-10 and R=1-10 (i.e.<br>support 1-up, 2-up, 3-up,, thru 100-<br>up standard formats) |   |
|  |              |             | ROW\r1,r2,r3where r1, r2, r3is the number of images in each row.   |   |
|  |              |             | The rows are limited to 10 and the number of images in each row is limited to 10.  |   |
|  |              |             | CUSTOM\I<br>I = 101, 102<br>Only valid for PORTRAIT Film<br>Orientation (2010,0040).   |   |
|  |              |             | Notes:   |   |
|  |              |             | See Annex B for description  |   |
| Referenced Film<br>Session<br>Sequence         | М            | (2010,0500) |  | None. SCU must provide.                         |
| >Referenced<br>SOP Class UID                   | М            | (0008,1150) |  | None. SCU must provide.                         |
| >Referenced<br>SOP Instance<br>UID             | М            | (0008,1155) |  | None. SCU must provide.                         |
| Referenced Basic<br>Image Box<br>Sequence      | М            | (2010,0510) |  | None. SCU must provide.                         |
| Referenced Basic<br>Annotation Box<br>Sequence | МС           | (2010,0520) |  | None.   |
| Film Orientation                               | U            | (2010,0040) | PORTRAIT, LANDSCAPE  | PORTRAIT  |
| Film Size ID                                   | U            | (2010,0050) | 8INX10IN   | 14INX17IN or                                    |
|  |              |             | 10INX12IN<br>11INX14IN<br>14INX14IN  | The largest film size supported by the printer. |
|  |              |             | 14INX17IN  | Configurable from the Imager's User Interface.  |
|  |              |             | See Annex C for detailed explanation   |   |
| Magnification                                  | U            | (2010,0060) | REPLICATE, BILINEAR, CUBIC,  | CUBIC   |
| Туре   |              |             | NONE   | Configurable from the Imager's User Interface.  |

| Attribute                                  | SCP<br>Usage | Tag         | Possible Values  | Default Values   |
|--|--------------|-------------|--|--|
| Image Max<br>Density                       | U            | (2010,0130) | BLUE FILM : Blue Dmin -Blue<br>Dmax  | Default Density  |
|  |              |             | CLEAR FILM: Clear Dmin -Clear<br>Dmax  | Configurable from the Imager's User Interface.   |
|  |              |             | MAMMO BLUE FILM: Mammo<br>Dmin - Mammo Dmax  | A received value greater<br>than the maximum for the<br>medium will be set to the<br>high end of the range for<br>that medium type. A<br>received value less that the<br>minimum for the medium<br>will be set to the low end<br>of the range for that<br>medium type. |
|  |              |             |  | The Imager prints at the<br>requested density only if an<br>appropriate Secure Key is<br>on the printer.   |
|  |              |             |  | The Dmin and Dmax of<br>each film type are defined<br>in the secure key.   |
|  |              |             |  | Typical Dmax is as<br>follows:<br>CLEAR FILM: 3.2<br>BLUE FILM: 3.3<br>MAMMO BLUE FILM:<br>4.15  |
| Configuration<br>Information               | U            | (2010,0150) | Curve Shape (CS):<br>000 to 999  |  |
|  |              |             | Contrast Values (CN):<br>-1 to -5 Lower contrast<br>0 Normal<br>+1 to +5 Higher contrast                         |  |
|  |              |             | Pivot Density (PD):<br>0 to 2.4 in increments of 0.2   | 1.2  |
|  |              |             | Perception LUT Selection (LUT):<br>LUT=m, n (m=string, n = 1 to 15)  | <i>LUT</i> =Ver693c0.w87,6   |
|  |              |             | For TFT $n = 1$ to 15  |  |
|  |              |             | For ULUT $n = 1$ to 12   |  |
|  |              |             | Text Macros (TM):<br>%PRNTDAT%, %TIM%, %FOF%,<br>%\$TIME\$%, %SES%   | None   |
|  |              |             | Perception LUT cannot be used with<br>Curve Shape, Contrast or Pivot<br>Density.                                 |  |
|  |              |             | See Annex A for description  |  |
| Referenced<br>Presentation<br>LUT Sequence | MC           | (2050,0500) | If the PLUT is received, the<br>tonescaling data from the above<br>Configuration Information will be<br>ignored. | None   |

| Attribute                          | SCP<br>Usage | Tag         | Possible Values   | Default Values  |
|------------------------------------|--------------|-------------|---|---|
| >SOP Class UID                     | MC           | (0008,1150) |   | None  |
| >SOP Instance<br>UID               | MC           | (0008,1155) |   | None  |
| Annotation<br>Display Format<br>ID | U            | (2010,0030) | <ul> <li>0 - No annotation</li> <li>1 - Text centered at bottom of film</li> <li>6 - Six annotation positions on two lines, centered at bottom of film.</li> <li>NONE - No annotation</li> <li>LABEL - Annotation at bottom of film.</li> <li>BOTTOM - Text at bottom of images.</li> <li>COMBINED - 1 line at the bottom of the page and 1 line under each image.</li> <li>See Basic Annotation Box SOP (section 2.4) for valid values for Annotation Position (2030,0010) for each of these formats.</li> </ul> | 0 (No annotation)   |
| Smoothing Type                     | U            | (2010,0080) | NORMAL (minimum cubic<br>convolution error)<br>ENHANCED, ENHANCED1 (Valid<br>only for Magnification Type CUBIC.)<br>0-15 (Valid only for Magnification<br>Type CUBIC.)  | 5<br>Configurable from the<br>Imager's User Interface.  |
| Border Density                     | U            | (2010,0100) | BLACK, WHITE, i<br>where i may = $0 - 415$  | Image Max Density<br>Configurable from the<br>Imager's User Interface.  |
| Min Density                        | U            | (2010,0120) | 0-Default Density (Value must be less<br>than Max Density [2010,0130])<br>This value is used only when PLUT or<br>Curve Shape is applied to the images<br>on the page. When PLUT or Curve<br>Shape is applied, actual minimum<br>density will be the greater of the user<br>requested value and the Dmin of the<br>film.  | DMin of the Film<br>The Imager prints at the<br>requested minimum density<br>only if an appropriate<br>Secure Key is on the<br>printer. |
| Illumination                       | MC           | (2010,015E) | Positive integer in units of cd/m <sup>2</sup>  | 2000<br>Configurable from the<br>Imager's User Interface.   |
| Reflective<br>Ambient Light        | MC           | (2010,0160) | Positive integer in units of cd/m <sup>2</sup>  | 10<br>Configurable from the<br>Imager's User Interface.   |
| Trim                               | U            | (2010,0140) | YES, NO   | NO  |

#### 2.3.2.2 Film Box N-Create Status Code

| Code  | Status  | Action/Meaning   |
|-------|---------|--|
| 0000H | Success | Film box created. Some attributes may have different values than those that were requested. The changed attributes will be returned with the values that were used. (DICOM PS 3.7 Annex C.1.1) |
| 0106H | Failure | The invalid attribute value is returned in the response data set. (DICOM PS 3.7 Annex C.5.11)  |
| 0110H | Failure | The Error Comment field will contain the detailed description of the error. (DICOM PS 3.7 Annex C.5.21)  |
| 0112H | Failure | The film session requested to contain this film box does not exist. (DICOM PS 3.7 Annex C.5.19)  |
| 0213H | Failure | Page limit is exceeded. (DICOM PS 3.7 Annex C.5.22)  |
| 0120H | Failure | The attribute tag of the missing required attribute is returned. (DICOM PS 3.7 Annex C.5.13)   |
| 0121H | Failure | The film box is not created. The required attribute was present, but contained no value. (DICOM PS 3.7 Annex C.5.13)   |

#### 2.3.2.3 DIMSE Service N-ACTION

The Imager uses the N-ACTION to accept print instruction from the SCU. When such an instruction is received, the Imager prints the current film box in the session.

#### 2.3.2.4 FilmBox N-Action Status Code

| Code  | Status  | Action/Meaning  |
|-------|---------|---|
| 0000H | Success | All images in the film box are printed as specified. (DICOM PS 3.7 Annex C.1.1)                         |
| 0110H | Failure | The Error Comment field will contain the detailed description of the error. (DICOM PS 3.7 Annex C.5.21) |
| 0112H | Failure | The film box does not exist. (DICOM PS 3.7 Annex C.5.19)  |
| B603H | Warning | Nothing is printed (DICOM PS 3.4 Annex H.4.1.2.42)  |
| C600H | Failure | Nothing is printed. (DICOM PS 3.4 Annex H.4.1.2.4.2)  |

#### 2.3.2.5 DIMSE Service N-SET

The Imager uses N-SET to update the Basic Film Box values as supplied by the SCU. The following attributes may be updated:

| Attribute                 | SCP Usage | Tag         |
|---------------------------|-----------|-------------|
| Magnification Type        | U         | (2010,0060) |
| Max Density               | U         | (2010,0130) |
| Configuration Information | U         | (2010,0150) |
| Smoothing Type            | U         | (2010,0080) |
| Border Density            | U         | (2010,0100) |
| Min Density               | U         | (2010,0120) |
| Illumination              | MC        | (2010,015E) |

| Reflective Ambient Light | MC | (2010,0160) |
|--------------------------|----|-------------|
| Trim                     | U  | (2010,0140) |

#### 2.3.2.6 FilmBox N-Set Status Code

| Code  | Status  | Action/Meaning   |
|-------|---------|--|
| 0000H | Success | Film box data is set. Some attributes may have different values than those that were requested. The changed attributes will be returned with the values that were used. (DICOM PS 3.7 Annex C.1.1) |
| 0106H | Failure | The invalid attribute value is returned in the response data set. (DICOM PS 3.7 Annex C.5.11)  |
| 0110H | Failure | The Error Comment field will contain the detailed description of the error. (DICOM PS 3.7 Annex C.5.21)  |
| 0112H | Failure | The specified film box does not exist. (DICOM PS 3.7 Annex C.5.19)   |
| 0120H | Failure | The attribute tag of the missing required attribute is returned. (DICOM PS 3.7 Annex C.5.13)   |
| 0121H | Failure | The required attribute was present, but contained no value. (DICOM PS 3.7 Annex C.5.13)  |
| 0213H | Failure | Page limit is exceeded. (DICOM PS 3.7 Annex C.5.22)  |

#### 2.3.2.7 DIMSE Service N-DELETE

Upon receipt of an N-DELETE from the SCU, the Imager removes the individual image boxes from the session.

#### 2.3.2.8 FilmBox N-Delete Status Code

| Code  | Status  | Action/Meaning  |
|-------|---------|---|
| 0000H | Success | The film box is deleted. (DICOM PS 3.7 Annex C.1.1)   |
| 0110H | Failure | The Error Comment field will contain the detailed description of the error. (DICOM PS 3.7 Annex C.5.21) |
| 0112H | Failure | The SOP Instance UID of the specified film session is returned. (DICOM PS 3.7 Annex C.5.19)             |

#### 2.3.3 Basic Grayscale Image Box SOP Class

#### 2.3.3.1 DIMSE Service N-SET

| Attribute &<br>Usage                        | SCP<br>Usage | Tag         | Supported Values                                       | Default Values          |
|---|--------------|-------------|--|-------------------------|
| Image Position                              | М            | (2020,0010) | All values within the range of<br>Image Display Format | None. SCU must provide. |
| Preformatted<br>Grayscale Image<br>Sequence | М            | (2020,0110) |  | None. SCU must provide. |
| >Samples Per Pixel                          | U            | (0028,0002) | 1  | 1                       |
| >Photometric                                | U            | (0028,0004) | MONOCHROME1,   | MONOCHROME2             |

| Attribute &<br>Usage         | SCP<br>Usage | Tag         | Supported Values   | Default Values   |
|------------------------------|--------------|-------------|--|--|
| Interpretation               | 8            |             | MONOCHROME2  |  |
| >Rows                        | М            | (0028,0010) | Maximum Values:<br>Depends on film size. The<br>aspect ratio is used with the<br>printer's page extents,<br>display format, etc. to<br>calculate this value. | None. SCU must provide.  |
|                              |              |             | See Annex D.   |  |
| >Columns                     | М            | (0028,0011) | Maximum Values:<br>Depends on film size. The<br>aspect ratio is used with the<br>printer's page extents,<br>display format, etc. to<br>calculate this value. | None. SCU must provide.  |
|                              |              |             | See Annex D.   |  |
| >Pixel Aspect<br>Ratio       | MC           | (0028,0034) | R\C<br>R, C = 1 to 9999 (Integer)  | 1\1  |
| >Bits Allocated              | М            | (0028,0100) | 8, 16  | None. SCU must provide.  |
| >Bits Stored                 | М            | (0028,0101) | 8, 10, 12, 14  | None. SCU must provide.  |
| >High Bit                    | М            | (0028,0102) | Bits Stored -1   | None. SCU must provide.  |
| >Pixel<br>Representation     | М            | (0028,0103) | 0000H (unsigned integer)   | 0000Н  |
| >Pixel Data                  | М            | (7FE0,0010) | All values consistent with Bits<br>Stored  | None. SCU must provide.  |
| Polarity                     | U            | (2020,0020) | NORMAL, REVERSE  | NORMAL   |
| Magnification Type           | U            | (2010,0060) | REPLICATE, BILINEAR,<br>CUBIC, NONE  | CUBIC<br>The Film Box Magnification<br>Type is configurable from<br>the Imager's User Interface. |
| Smoothing Type               | U            | (2010,0080) | NORMAL (minimum cubic<br>convolution error)<br>ENHANCED, ENHANCED1<br>(Valid only for Magnification<br>Type CUBIC.)  | 5  |
|                              |              |             | 0-15 (Valid only for<br>Magnification Type CUBIC.)   |  |
| Configuration<br>Information | U            | (2010,0150) | Setting these values will override<br>film box settings for this image<br>position.  |  |
|                              |              |             | Curve Shape (CS):<br>000 to 999  |  |
|                              |              |             | Perception LUT Selection (LUT):<br>LUT=m, n (m=string, n = 0 to<br>15)   | <i>LUT</i> =Ver693c0.w87,6<br>The Film Box Perception  |
|                              |              |             | Curve Shape and Perception LUT are mutually exclusive.   | Lut Selection is configurable<br>from the Imager's User<br>Interface.                            |
|                              |              |             | Note that m can be 0. See Annex<br>A for description   |  |

| Attribute &<br>Usage                       | SCP<br>Usage | Tag         | Supported Values   | Default Values                                    |
|--|--------------|-------------|--|---|
| Requested Image<br>Size                    | U            | (2020,0030) | Width of Image Box in<br>millimeters (fractional millimeters<br>supported)   | 0.00  |
|  |              |             | 0.00 indicates "Maximize film<br>utilization while maintaining<br>Image aspect ratio".   |   |
|  |              |             | If this value exceeds the available<br>dimensions of the Image Box, it<br>will be accepted only if the<br>Requested Decimate/Crop<br>Behavior value is NOT set to<br>FAIL. An icon will be added to<br>the page indicating that the<br>Requested Image Size was not<br>achieved. |   |
|  |              |             | A maximum minification factor of 0.01 and maximum magnification factor of 50 is imposed to achieve the requested image size.   |   |
| Requested                                  | U            | (2020,0040) | DECIMATE/CROP/FAIL   | DECIMATE  |
| Decimate/Crop<br>Behavior                  |              |             | DECIMATE: If the Image Size<br>exceeds the printable area, the<br>Image Size will be reduced while<br>preserving the full view of the<br>Image.  | Configurable from the<br>Imager's User Interface. |
|  |              |             | CROP: If the Image Size exceeds<br>the printable area, the Image will<br>be center cropped by removing<br>pixels that fall outside the<br>printable area. An icon will be<br>added to the page indicating that<br>the Image has been cropped.                                    |   |
|  |              |             | FAIL: If the Image Size exceeds<br>the printable area, the Image will<br>be rejected.  |   |
| Referenced<br>Presentation LUT<br>Sequence | U            | (2050,0500) | If the PLUT is received, the<br>tonescaling data from the above<br>Configuration Information will be<br>ignored  |   |

## 2.3.3.2 ImageBox N-Set Status Code

| Code  | Status  | Action/Meaning  |
|-------|---------|---|
| 0000H | Success | Image box data is set. Some attributes may have different values than those that were requested. The changed attributes will be returned with the values that were used. (DICOM PS 3.7 Annex C.1.1) |
| 0106H | Failure | The invalid attribute value is returned in the response data set. (DICOM PS 3.7 Annex C.5.11)   |
| 0110H | Failure | The Error Comment field will contain the detailed description of the error. (DICOM PS 3.7 Annex C.5.21)   |

| 0112H | Failure | The specified film box does not exist. (DICOM PS 3.7 Annex C.5.19)                           |
|-------|---------|--|
| 0120H | Failure | The attribute tag of the missing required attribute is returned. (DICOM PS 3.7 Annex C.5.13) |
| 0121H | Failure | The required attribute was present, but contained no value. (DICOM PS 3.7 Annex C.5.13)      |
| 0213H | Failure | Page limit is exceeded. (DICOM PS 3.7 Annex C.5.22)  |
| С603Н | Failure | Image Size cannot be achieved with the requested decimate crop behavior.                     |

## 2.3.4 Basic Color Image Box SOP Class

#### 2.3.4.1 DIMSE Service N-SET

| Attribute &<br>Usage           | SCP<br>Usage | Tag         | Supported Values  | Default Values          |
|--------------------------------|--------------|-------------|---|-------------------------|
| Image Position                 | М            | (2020,0010) | All values within the range of<br>Image Display Format  | None. SCU must provide. |
| Basic Color Image<br>Sequence  | М            | (2020,0111) |   |                         |
| >Samples Per Pixel             | U            | (0028,0002) | 3   | 3                       |
| >Photometric<br>Interpretation | U            | (0028,0004) | RGB   | RGB                     |
| >Planar<br>Configuration       | М            | (0028,0006) | 000H or 001H<br>000H – pixels arrive in<br>R1G1B1R2G2B2R3G3B3<br>order<br>001H – pixels arrive in<br>R1R2R3, G1G2G3<br>B1B2B3 order | None. SCU must provide. |
| >Rows                          | М            | (0028,0010) | See Annex D for behavior<br>depending on the printed<br>image size.   | None. SCU must provide. |
| >Columns                       | М            | (0028,0011) | See Annex D for behavior<br>depending on the printed<br>image size.   | None. SCU must provide. |
| >Pixel Aspect<br>Ratio         | МС           | (0028,0034) | R\C<br>R, C = 1 to 9999 (Integer)   | 1\1                     |
| >Bits Allocated                | U            | (0028,0100) | 8   | 8                       |
| >Bits Stored                   | U            | (0028,0101) | 8   | 8                       |
| >High Bit                      | U            | (0028,0102) | 7   | 7                       |
| >Pixel<br>Representation       | М            | (0028,0103) | 0000H (unsigned integer)  | 0000H                   |
| >Pixel Data                    | М            | (7FE0,0010) | All values consistent with Bits Stored  | None. SCU must provide. |
| Polarity                       | U            | (2020,0020) | NORMAL, REVERSE   | NORMAL                  |

| Attribute &<br>Usage         | SCP<br>Usage | Tag         | Supported Values  | Default Values                                    |
|------------------------------|--------------|-------------|---|---|
| Magnification Type           | U            | (2010,0060) | REPLICATE, BILINEAR,<br>CUBIC, NONE   | CUBIC<br>Configurable from the                    |
|                              |              |             | All values are used only when the printer cannot print color.   | Imager's User Interface.                          |
|                              |              |             | When the printer prints color,<br>REPLICATE is always used.   |   |
| Smoothing Type               | U            | (2010,0080) | NORMAL (minimum cubic<br>convolution error)<br>ENHANCED, ENHANCED1<br>(Valid only for Magnification<br>Type CUBIC.)   | 5   |
|                              |              |             | 0-15 (Valid only for<br>Magnification Type CUBIC.)  |   |
|                              |              |             | Smoothing Type is used only<br>when the printer cannot print<br>color.  |   |
| Configuration<br>Information | U            | (2010,0150) | Setting these values will override<br>film box settings for this image<br>position.   | Configurable from the<br>Imager's User Interface. |
|                              |              |             | Curve Shape (CS):<br>000 to 999   | Configurable from the<br>Imager's User Interface. |
|                              |              |             | Perception LUT Selection (LUT):<br>LUT = m, n (m=string, $n = 0$ to<br>15)  | <i>LUT</i> =Ver693c0.w87,6                        |
|                              |              |             | Curve Shape and Perception LUT are mutually exclusive.  |   |
|                              |              |             | Curve Shape or Perception LUT<br>is used only when the printer<br>cannot print color.   |   |
|                              |              |             | Note that m can be 0. See Annex<br>A for description  |   |
| Requested Image<br>Size      | U            | (2020,0030) | Width of Image Box in<br>millimeters (fractional millimeters<br>supported)  | 0.00  |
|                              |              |             | 0.00 indicates "Maximize film<br>utilization while maintaining<br>Image aspect ratio".  |   |
|                              |              |             | If this value exceeds the available<br>dimensions of the Image Box, it<br>will be accepted only if the<br>Requested Decimate/Crop<br>Behavior value is NOT set to<br>FAIL. An icon will be added to the<br>page indicating that the Requested<br>Image Size was not achieved. |   |
|                              |              |             | A maximum minification factor of 0.01 and maximum magnification factor of 20 is imposed to achieve the requested image size.  |   |

| Attribute &<br>Usage                   | SCP<br>Usage | Tag         | Supported Values   | Default Values  |
|--|--------------|-------------|--|---|
| Requested<br>Decimate/Crop<br>Behavior | U            | (2020,0040) | DECIMATE/CROP/FAIL<br>DECIMATE: If the Image Size<br>exceeds the printable area, the<br>Image Size will be reduced while<br>preserving the full view of the<br>Image.<br>CROP: If the Image Size exceeds<br>the printable area, the Image will<br>be center cropped by removing<br>pixels that fall outside the<br>printable area. An icon will be<br>added to the page indicating that<br>the Image has been cropped<br>FAIL: If the Image Size exceeds<br>the printable area, the Image will<br>be rejected. | DECIMATE<br>Configurable from the<br>Imager's User Interface. |
| Color Profile                          | U            | (2011,0160) |  | None.   |

#### 2.3.4.2 Basic Color Image Box N-Set Status Code

| Code  | Status  | Action/Meaning  |
|-------|---------|---|
| 0000H | Success | Image box data is set. Some attributes may have different values than those that were requested. The changed attributes will be returned with the values that were used. (DICOM PS 3.7 Annex C.1.1) |
| 0106H | Failure | The invalid attribute value is returned in the response data set. (DICOM PS 3.7 Annex C.5.11)   |
| 0110H | Failure | The Error Comment field will contain the detailed description of the error. (DICOM PS 3.7 Annex C.5.21)   |
| 0112H | Failure | The specified film box does not exist. (DICOM PS 3.7 Annex C.5.19)  |
| 0120H | Failure | The attribute tag of the missing required attribute is returned. (DICOM PS 3.7 Annex C.5.13)  |
| 0121H | Failure | The required attribute was present, but contained no value. (DICOM PS 3.7 Annex C.5.13)   |
| 0213H | Failure | Page limit is exceeded. (DICOM PS 3.7 Annex C.5.22)   |
| С603Н | Failure | Image Size cannot be achieved with the requested decimate crop behavior.  |

#### 2.3.5 Printer SOP Class

#### 2.3.5.1 DIMSE Service N-GET

Changes in printer status will be sent when they occur using N-EVENT-REPORT only if the SCU established the association using a called AE title beginning with "NER\_". Otherwise, the SCU can use the N-GET to retrieve an instance of the Printer SOP class.

Printer Status (2110,0010) and Printer Status Info (2110,0020) will be returned with all N-GET requests of the Printer SOP class.

| Attribute                       | SCP Usage | Tag         | Supported Values   |
|---------------------------------|-----------|-------------|--|
| Printer Status                  | М         | (2110,0010) | NORMAL,WARNING, FAILURE  |
| Printer Status Info             | М         | (2110,0020) | for Printer Status of NORMAL:  |
|                                 |           |             | NORMAL   |
|                                 |           |             | for Printer Status of WARNING:   |
|                                 |           |             | BAD SUPPLY MGZ<br>CALIBRATION ERR<br>CHECK PRINTER<br>COVER OPEN   |
|                                 |           |             | EMPTY 8X10 BLUE<br>EMPTY 8X10 CLR<br>EMPTY 8X10 MAMMO  |
|                                 |           |             | EMPTY 10X12 BLUE<br>EMPTY 10X12 CLR<br>EMPTY 10X12 MAMMO   |
|                                 |           |             | EMPTY 11X14 BLUE<br>EMPTY 11X14 CLR<br>EMPTY 11X14 MAMMO   |
|                                 |           |             | EMPTY 14X14 BLUE<br>EMPTY 14X14 CLR  |
|                                 |           |             | EMPTY 14X17 BLUE<br>EMPTY 14X17 CLR  |
|                                 |           |             | FILM JAM<br>FILM TRANS ERR   |
|                                 |           |             |  |
|                                 |           |             | for Printer Status of FAILURE:   |
|                                 |           |             | ELEC DOWN<br>PRINTER DOWN<br>PROC DOWN   |
| Printer Name                    | U         | (2110,0030) | Any value up to 16 characters in length. Set during installation from the Secure Key.  |
| Printer Manufacturer            | U         | (0008,0070) | Any value up to 16 character in length, Set during installation from the Secure Key.   |
| Model Name                      | U         | (0008,1090) | Any value up to 16 characters in length. Set during installation from the Secure Key.  |
| Printer Device Serial<br>Number | U         | (0018,1000) | AAAAAAAA (number up to 8 ASCII characters)   |
| Software Version                | U         | (0018,1020) | The actual Imager software version (ID up to 6 ASCII characters) as X.y where X is the Imager Release number and y the version number. |
| Date of Last Calibration        | U         | (0018,1200) | Not supported  |
| Time of Last Calibration        | U         | (0018,1201) | Not supported  |

| Code  | Status  | Action/Meaning   |
|-------|---------|--|
| 0000H | Success | Printer Status and Printer Status Info are always returned along with the requested attribute values. (DICOM PS 3.7 Annex C.1.1) |
| 0110H | Failure | The Error Comment field will contain the detailed description of the error. (DICOM PS 3.7 Annex C.5.21)                          |

### 2.4 Basic Annotation Box SOP Class

#### 2.4.1 DIMSE Service N-SET

The Basic Annotation Box SOP Instance is created by the SCP at the time of the Basic Film Box SOP Instance is created, based on the value of the Annotation Display Format ID attribute (2010,0030) of the Basic Film Box.

| Attribute &<br>Usage   | SCP<br>Usage | Tag         | Supported Values  | Default Values |
|------------------------|--------------|-------------|---|----------------|
| Annotation<br>Position | М            | (2030,0010) | Annotations are placed in order from upper-left to lower-right.   | None.          |
|                        |              |             | If the Annotation Display Format<br>ID is 1, then value must be 1. The<br>text will be printed on one line at<br>the bottom of the film.  |                |
|                        |              |             | If the Annotation Display Format<br>ID is 6, then valid range is 1-6.<br>The text will be printed within 2<br>lines at the bottom of the film,<br>within 6 different positions.   |                |
|                        |              |             | If the Annotation Display Format<br>ID is LABEL, the valid range is<br>0-1. The text will be printed at the<br>bottom of the film on two lines.   |                |
|                        |              |             | If the Annotation Display Format<br>ID is BOTTOM, then the valid<br>range is 1 to the number of images<br>in the Film Box. The text will be<br>placed below the images.   |                |
|                        |              |             | If the Annotation Display Format<br>ID is COMBINED, then the valid<br>range is 0 to the number of images<br>in the Film Box. Position 0 will be<br>printed at the bottom of the film.<br>The other annotations will be<br>printed below the images. |                |
|                        |              |             | Any annotation box with a position outside the valid range will be ignored.   |                |
| Text String            | М            | (2030,0020) | Up to 64 characters (see Note)  | None.          |

Note: the number of characters displayed may be less than 64 characters depending on the size of the film, the page format, the annotation format and the characters used. This exception does not apply to Annotation Format IDs of LABEL or 1.

Note: If an image box is empty, then the corresponding image annotation is not displayed.

| Code  | Status  | Action/Meaning   |
|-------|---------|--|
| 0000H | Success | The annotation data is set.  |
| 0110H | Failure | The Error Comment field will contain the detailed description of the error. (DICOM PS 3.7 Annex C.1.1) |
| 0112H | Failure | The annotation box does not exist. (DICOM PS 3.7 Annex C.5.21)   |
| 0116H | Warning | Invalid Position was specified. (DICOM PS 3.7 Annex C.5.19)  |
| 0213H | Failure | Page limit is exceeded. (DICOM PS 3.7 Annex C.5.22)  |

#### 2.4.2 Annotation N-Set Status Code

## 2.5 Presentation LUT SOP Class

#### 2.5.1 DIMSE Service N-CREATE

The Presentation LUT SOP Instance is created by the SCP upon receipt of the N-CREATE action. The Print SCU may create Presentation LUT instance prior to being referenced by the Basic Film Box. Multiple Presentation LUT instances are supported in an association, but only one instance will be supported for each image.

The SCU shall send either Presentation LUT Sequence or the Presentation LUT Shape. These values are mutually exclusive and the action will result in an error if neither or both are present. The presence of the Presentation LUT instance overrides any data set in the Configuration Information attribute (2010,0150) of the Film Box or Image Box.

| Attribute &<br>Usage         | SCP<br>Usage | Tag         | Supported Values  | Default Values |
|------------------------------|--------------|-------------|---|----------------|
| Presentation LUT<br>Sequence | М            | (2050,0010) |   | None.          |
| >LUT Descriptor              | М            | (0028,3002) | The first value is the number of<br>entries in the lookup table. The<br>number of entries shall be equal to<br>the number of possible values in<br>the input. (For 8-bit input will be<br>256 entries, for 12-bit input it will<br>be 4096 entries)<br>The second value is the first input<br>value mapped, and shall always be<br>0.<br>The third value specifies the<br>number of bits for each entry in<br>the LUT Data. It shall be between<br>10 and 14 inclusive. | None.          |

| Attribute &<br>Usage      | SCP<br>Usage | Tag         | Supported Values  | Default Values |
|---------------------------|--------------|-------------|---|----------------|
| >LUT Explanation          | U            | (0028,3003) | Free form text explanation of the meaning of the LUT.   | None.          |
| >LUT Data                 | М            | (0028,3006) | The LUT Data shall be stored in a<br>format equivalent to 16 bits<br>allocated where the high bit is<br>equal to bits stored - 1, where bits<br>stored is the third value of the<br>LUT Descriptor. | None.          |
| Presentation LUT<br>Shape | М            | (2050,0020) | Enumerated values IDENTITY<br>and LIN OD.   | None.          |

#### 2.5.2 Presentation LUT N-Create Status Code

| Code  | Status  | Action/Meaning  |
|-------|---------|---|
| 0000H | Success | The Presentation LUT is created. Some attributes may have different values than those that were requested. The changed attributes will be returned with the values that were used. (DICOM PS 3.7 Annex C.1.1) |
| 0110H | Failure | The Error Comment field will contain the detailed description of the error. (DICOM PS 3.7<br>Annex C.5.21)  |

#### 2.5.3 DIMSE Service N-DELETE

Upon receipt of an N-DELETE from the SCU, the Imager removes the Presentation LUT instance.

#### 2.5.4 Presentation LUT N-Delete Status Code

| Code  | Status  | Action/Meaning  |
|-------|---------|---|
| 0000H | Success | The Presentation LUT is deleted. (DICOM PS 3.7 Annex C.1.1)   |
| 0110H | Failure | The Error Comment field will contain the detailed description of the error. (DICOM PS 3.7 Annex C.5.21) |

## **3** Communication Profiles

## 3.1 Supported Communications Stacks

The Imager provides TCP/IP Network Communication Support as defined in Part 8 of the DICOM standard.

## 3.2 Physical Media

The Imager supports *Ethernet* with the following physical connectors:

• Standard Twisted pair (10BaseT, 100BaseT, and 1000BaseT)

## 4 Extensions/Specializations/Privatizations

There are not any extensions/specializations/privatizations.

## 5 Configuration

The following attributes are configurable by a qualified service provider:

IP address DICOM Port number Subnet Mask Local Network Host Name (Imager's AE Title) Router Address (Gateway) Number of maximum associations DICOM Service(s) available Basic Color Print Management Association N-Event-Report support (Default is Off) Other configuration indicated in the SOP Class tables. Other destination properties as indicated in this document.

## 6 Support of Extended Character Sets

The Imager supports the ISO-IR 100 Latin 1 character set as well as the ISO-IR 6 default character set.

The Imager also supports the ISO-IR 87-character set. This is part of the JIS X 0208 code table for 2byte Japanese character sets which supports Kanji (ideograph), Hiragana (phonetic), and Katakana (phonetic).

The Imager also supports the ISO-IR 13-character set. This is part of the JIS X 0201 code table for single-byte Japanese Katakana (phonetic) characters.

The value set in the tag Specific Character Set (0008,0005) must be either:

- a) "ISO\_IR 6" (default repertoire)
- b) "ISO\_IR 100" (Latin 1),
- c) "ISO\_1R 13" (Katakana),
- d) "ISO 2022 IR 13\ISO 2022 IR 87" (Katakana, Hiragana, Kanji),
- e) "ISO 2022 IR 159" (supplementary Kanji set)
- f) "ISO 2022 IR 149" (Korean Hangu set)
- g) "GB18030" (Chinese set)
- h) or blank (ISO\_IR6 is the default character set).

## 7 Error Handling

Warnings indicate that the operation/notification has been completed, but an error was detected. Under warning conditions, operations continue forward without additional actions.

Failures convey that the operation/notification failed and was not performed. Refer to the DICOM Specification PS 3.7, Annex C for the Status Types supported by the DIMSE services.

## **Annex A – Configuration Information**

The Configuration Information attribute contains the list of specific values. These attributes are not DICOM standard attributes.

The Configuration Information value is an ordered list. The attribute is specified using the ASCII twocharacter key prefix in the following sequence:

1) Curve Shape, Contrast, Pivot Density

or Perception LUT

2) Text Macros.

The Film Box Curve Shape value applies to all images in the Film Box except when Curve Shape or Perception LUT is specified for the image in the Image Box.

| ATTRIBUTE   | USAGE | DESCRIPTION  | DEFAULT   |
|---|-------|--|---|
| Curve Shape<br>designated by the<br>ASCII two-<br>character prefix:<br>CS   | U/M   | 000 to 999<br><b>Note:</b> 000 = linear, 999 = highest curvature<br>Curve Shape is a tone scale adjustment used to optimize the<br>image on film compared to the image on the operator<br>console monitor. Curve shape is not valid when a<br>Perception LUT is specified.   | Film Box:<br>Value set in<br>the Printer by<br>the user<br>Image Box:<br>Basic Film<br>Box Curve<br>Shape |
| Contrast<br>designated by the<br>ASCII two-<br>character prefix:<br>CN      | U/M   | <ul> <li>-5 to 5</li> <li>Note: Integer values only.</li> <li>Negative Contrast settings are lower contrast where the amount of data that is represented by medium film densities is increased.</li> <li>Positive settings are higher contrast where the amount of data that is represented by high and low densities is increased.</li> </ul> | Value set in<br>the Printer by<br>the user  |
| Pivot Density<br>designated by the<br>ASCII two-<br>character prefix:<br>PD | U/M   | 0.0 to 2.4<br><b>Note:</b> Value must be specified in increments of 0.2.<br>Densities above and below the pivot density will be<br>adjusted up and down by an amount which is a function of<br>the difference between the code value and the pivot density<br>code value.  | Value set in<br>the Printer by<br>the user  |

| ATTRIBUTE  | USAGE |  | DESCRIPTION  |   | DEFAULT |
|--|-------|--|--|---|---------|
| Perception LUT<br>Selection<br>designated by the<br>ASCII three-<br>character prefix:<br>LUT | U/M   | LUT = m, n<br>Allows selection<br>images. M is the<br>contrast setting v<br>ignored if the LU<br>m=string (0=def<br>n=0 to 15 (0=use | m=0, n=0   |   |         |
| Text Macros<br>designated by the<br>ASCII two-<br>character key<br>prefix:<br>TM             | M/M   | Note: The text 1   | Capture Date*<br>Capture Time*<br>Film of Film Count<br>Time of Printing<br>Film Session Label<br>the Film Session SOP<br>macros will be printed<br>truncated if necessary | , | None    |

\* This is the receiving Date/Time of the first valid image of the first Film Box.

\*\* The format of the date and time is locale dependent. The formats noted are for en-US locale

#### Examples

#### "CS333"

The curve shape is set to 1/3 of the printer's tone scale range and defaults are applied to contrast and pivot density.

#### "CS500\CN3\PD2.2"

The curve shape is set to 1/2 the printer's tone scale range, Contrast is set to 3, and pivot density is set to 2.2.

#### "PD2.0"

The pivot density is set to 2.0, and defaults are applied to curve shape and contrast.

#### "CS333\CN3\PD2.2\TM%PRNTDAT%%TIM%%FOF%"

The curve shape is set to 1/3 of the range, Contrast is set to 3, and pivot density is set to 2.2. The following text macros will be printed on the bottom of the page:

Date of Printing, Time of Printing, and Film of Film count.

"LUT=Ver693c0.w87,3" The Perception LUT TFT set is "Ver693c0.w87" and the Contrast Setting is 3.

#### "LUT=0,3\TM%PRNTDAT%%TIM%%FOF%"

The Perception LUT TFT set is 0 (default) and the Contrast Setting is 3. The following text macros will be printed on the bottom of the page: Date of Printing, Time of Printing, and Film of Film count.

#### "TM%PRNTDAT%%TIM%%FOF%"

The following text macros will be printed at the bottom of the page: Date of Printing, Time of Printing, and Film of Film count.

#### "PD2.0\CN4\CS333"

This is **invalid** because the attributes are out of order, curve shape must precede pivot density and contrast, and contrast must precede pivot density. It should be "CS333\CN4\PD2.0".

#### "CS333\PD1.2\LUT=0,3"

This is **invalid** because Curve Shape and Pivot Density cannot be mixed with Perception LUT. In this case, the Perception LUT setting will be used.


## Annex B – Custom Formats

#### Format ID 101

This format consists of 7 image positions, 1 large image in the upper section of the page and 6 smaller images in the lower section of the page. The size and positioning of the images are defined in terms of the standard formats 2 and 12.

Upper Section: 1 frame of a 2-up format.

Lower Section: 6 frames of a 12-up format.




#### Format ID 102

This format consists of 11 image positions, 2 large images in the upper section of the page and 9 smaller images in the lower section of the page. The size and positioning of the images are defined in terms of the standard formats 6 and 15.

Upper Section: 2 frames occupying top 1/3 of media.

Lower Section: 9 frames occupying bottom 2/3 of media.



## Annex C – Unsupported Film Types

The following table illustrates what happens when the Imager receives an unsupported Film Size ID [DICOM element (2010,0050)] or Medium Type ID (2000,0030) from an SCU. This section is added to clarify the Imager's behavior when these conditions occur.

The Imager initializes a list with the Media Type enumerations for known media and keeps a collection of media types that do not allow substitution. For the Type that allows substitution, this priority is followed:

- 1. The highest priority is placed on matching the media type property.
- 2. The next priority is granted to the Film Size ID (2010,0050). The Imager will attempt to match the film size to that requested in the N-CREATE Film Box.

Note: For best results, Print SCUs should either specify films that are installed in the imager or not specify these attributes.

The following tables list the details unique to specific printer model that recognizes the Medium Type currently installed.

| Medium<br>Type<br>Supported | Medium<br>Type<br>Currently<br>Installed | Film Size<br>Supported | Film Size<br>Currently<br>Installed | Result   |
|-----------------------------|--|------------------------|-------------------------------------|--|
| Yes                         | Yes                                      | Yes                    | Yes                                 | The page is printed on the specified film type.  |
| Yes                         | Yes                                      | Yes                    | No                                  | The page is queued. User must change film magazines to appropriate size and base.  |
| Yes                         | Yes                                      | No                     | *                                   | The SCU's Film Size is replaced with the next<br>larger supported size of the specified film<br>base. If no larger film size is available, then<br>the next smaller supported film size is<br>selected of the specified film base. In the<br>Imager's response to the SCU, the Film Size<br>ID (2010,0050) is modified so that it contains<br>the new Film Size ID. The page is queued<br>and printed when the film size and base is<br>available. |
| Yes                         | No                                       | Yes                    | Yes                                 | The page is queued for the specified film size and film base.  |

| Medium<br>Type<br>Supported | Medium<br>Type<br>Currently<br>Installed | Film Size<br>Supported | Film Size<br>Currently<br>Installed | Result  |
|-----------------------------|--|------------------------|-------------------------------------|---|
| Yes                         | No                                       | No                     | *                                   | The SCU's Film Size is replaced with the next<br>larger supported size of the specified film<br>base. If no larger film size is available, then<br>the next smaller supported film size is<br>selected of the specified film base. In the<br>Imager's response to the SCU, the Film Size<br>ID (2010,0050) is modified so that it contains<br>the new Film Size ID. The page is queued<br>and printed when the film size and base is<br>available.                                    |
| No                          | *  | Yes                    | No                                  | The SCU's Medium Type selection is replaced with the supported medium type of the selected film size. The page is queued.   |
| No                          | *  | No                     | *                                   | The SCU's Film Size selection is replaced<br>with the next larger supported size. If no<br>larger film size is available, the next smaller<br>supported film size is selected. The SCU's<br>Medium Type will be replaced with the media<br>type of the new film size. In the Imager's<br>response to the SCU, the Film Size ID<br>(2010,0050) is modified so that it contains the<br>new Film Size ID. The page is queued and<br>printed when the film size and base is<br>available. |

## Annex D – Printer Specifications

The following tables list the details unique to specific the Imager.

## D.1 Film Size

This table shows the accepted film sizes. The maximum image size represents the largest image accepted with and without annotation printed on the bottom of the film.

If annotations are printed, some pixel space will be used for the text and the maximum image size will be reduced.

If decimate or crop dicom behavior is selected, larger images may be printed but are resampled to a smaller image matrix in order to fit the images into the page. An icon will be added to the bottom of the page as follows:

Note: If the requested image size is smaller than the image size, then the minification option is needed to get the image printed.

An icon will be added to the bottom of the page as follows:



Indicates that the requested image size specified by the user could not be achieved.

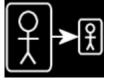
#### 2. Crop Icon



Indicates that the original image sent by the user has been cropped.

Also, if the requested image size is smaller than the image size, then a DICOM requested Decimate Crop Behavior of "Decimate" is required to print the image.

On windows-based imager, a minification Icon will be added to the bottom if the film size is smaller than the image size



Portrait Size Info:

| Available Film<br>Sizes | Max Width (Portrait) M<br>(Pixel Pitch - 25.59 / mm |        | Max Height w/o<br>Annotation | Max Height w/<br>one Annotation |  |
|-------------------------|---|--------|------------------------------|---------------------------------|--|
|                         | Pixels Mm   |        | (Portrait)                   | (Portrait)                      |  |
| 8INX10IN                | 4924  | 192.42 | 6224                         | 6140                            |  |
| 10INX12IN               | 6224  | 243.22 | 7526                         | 7442                            |  |
| 11INX14IN               | 6874  | 268.62 | 8824                         | 8740                            |  |
| 14INX14IN               | 8824  | 344.82 | 8824                         | 8740                            |  |
| 14INX17IN               | 8824  | 344.82 | 10774                        | 10690                           |  |

Landscape Size Info:

| Available Film<br>Sizes | Max Width (Landscape) M<br>(Pixel Pitch - 25.59 / mm) |        | Max Height w/o<br>Annotation | Max Height w/<br>one Annotation |
|-------------------------|---|--------|------------------------------|---------------------------------|
|                         | Pixels Mm   |        | (Landscape)                  | (Landscape)                     |
| 8INX10IN                | 6224  | 243.22 | 4924                         | 4840                            |
| 10INX12IN               | 7526  | 294.10 | 6224                         | 6140                            |
| 11INX14IN               | 8824  | 344.82 | 6874                         | 6790                            |
| 14INX14IN               | 8824  | 344.82 | 8824                         | 8740                            |
| 14INX17IN               | 10774   | 421.02 | 8824                         | 8740                            |

The above tables implicitly lists the maximum image values of a 1Up given the DICOM Requested Decimate/Crop Behavior attribute set to FAIL. For all other formats the maximum image values follows these general rules:

- In any Row, the sum of all Image Widths plus all Horizontal Separations cannot exceed the above Max Width values.
- In any Column, the sum of all Image Lengths plus all the Vertical Separations cannot exceed the above Max Height values.

## **D.2** Printer Capabilities

|        | 82    | 8X10   |       | X12    | 112   | X14    | 142   | X14    | 142   | X17    |
|--------|-------|--------|-------|--------|-------|--------|-------|--------|-------|--------|
| Format | Width | Height |
| 1      | 4924  | 6224   | 6224  | 7526   | 6874  | 8824   | 8824  | 8824   | 8824  | 10774  |
| 2      | 4924  | 3112   | 6224  | 3763   | 6874  | 4412   | 8824  | 4412   | 8824  | 5387   |
| 4      | 2462  | 3112   | 3112  | 3763   | 3437  | 4412   | 4412  | 4412   | 4412  | 5387   |
| 6      | 2462  | 2074   | 3112  | 2508   | 3437  | 2941   | 4412  | 2941   | 4412  | 3591   |
| 8      | 2462  | 1556   | 3112  | 1881   | 3437  | 2206   | 4412  | 2206   | 4412  | 2693   |
| 9      | 1641  | 2074   | 2074  | 2508   | 2291  | 2941   | 2941  | 2941   | 2941  | 3591   |
| 12     | 1641  | 1556   | 2074  | 1881   | 2291  | 2206   | 2941  | 2206   | 2941  | 2693   |
| 15     | 1641  | 1244   | 2074  | 1505   | 2291  | 1764   | 2941  | 1764   | 2941  | 2154   |
| 16     | 1231  | 1556   | 1556  | 1881   | 1718  | 2206   | 2206  | 2206   | 2206  | 2693   |
| 20     | 1231  | 1244   | 1556  | 1505   | 1718  | 1764   | 2206  | 1764   | 2206  | 2154   |
| 24     | 1231  | 1037   | 1556  | 1254   | 1718  | 1470   | 2206  | 1470   | 2206  | 1795   |
| 30     | 984   | 1037   | 1244  | 1254   | 1374  | 1470   | 1764  | 1470   | 1764  | 1795   |
| 35     | 984   | 889    | 1244  | 1075   | 1374  | 1260   | 1764  | 1260   | 1764  | 1539   |
| 42     | 820   | 889    | 1037  | 1075   | 1145  | 1260   | 1470  | 1260   | 1470  | 1539   |
| 48     | 820   | 778    | 1037  | 940    | 1145  | 1103   | 1470  | 1103   | 1470  | 1346   |
| 54     | 820   | 691    | 1037  | 836    | 1145  | 980    | 1470  | 980    | 1470  | 1197   |
| 56     | 703   | 778    | 889   | 940    | 982   | 1103   | 1260  | 1103   | 1260  | 1346   |
| 63     | 703   | 691    | 889   | 836    | 982   | 980    | 1260  | 980    | 1260  | 1197   |
| 64     | 615   | 778    | 778   | 940    | 859   | 1103   | 1103  | 1103   | 1103  | 1346   |
| 72     | 615   | 691    | 778   | 836    | 859   | 980    | 1103  | 980    | 1103  | 1197   |
| 81     | 547   | 691    | 691   | 836    | 763   | 980    | 980   | 980    | 980   | 1197   |

The following table shows the Printable Max Area for Multiple Page Format when horizontal, vertical separations are set to zero and no trim lines are specified.

Note: This assumes no page annotation and in portrait mode. For landscape, the height and width would be reversed.

## **D.3 Mammography Justification**

Mammography modalities sometimes prefer the image/image box to be justified on the page with a minimal border. There are 2 configurable options available for each modality as described below. If both options are configured, "Laterality Detection" is attempted first and if that fails then the image is left justified, if "Left Justification" is enabled. For either justification option, the following job details must be satisfied in order for the justification algorithm to be applied:

- 1. Image Display Format STANDARD1,1 or ROW1.
- 2. Image Orientation Portrait.
- 3. Medium Type Mammo Blue Film.
- 4. Film Size ID 8INX10IN or 10INX12IN.
- 5. Bits Allocated 16.

#### **D.3.1 Laterality Detection**

The imager is capable of automatically detecting the chest-wall side of the mammography image and justifying the image on the page to the appropriate side. This feature must be enabled through the imager setup interface for each mammo modality (it is disabled by default).

#### D.3.2 Left Justification

The imager is also capable of left justifying the image on the page received from a modality. This feature must be enabled through the imager setup interface for each mammo modality (it is disabled by default).

< End of Document >